



Key features

Application Controllers

0

Basic functions

The CODESYS controllers offer the following basic functions:

- Programming with CODESYS to IEC 61131-3
- Communication via Ethernet (Modbus/TCP, EasyIP, TCP/IP)
- Process visualisation using operator unit CDPX or OPC server

Bus connection

The CODESYS controllers are remote controllers that can be connected to a higher-order PLC via the bus nodes of the CPX terminal or via Ethernet, for example:

- PROFINET
- EtherNet/IP
- EtherCAT
- PROFIBUS
- DeviceNet

The CODESYS controllers are modern control systems for CPX terminals that enable programming with CODESYS to IEC 61131-3.

· Communication via fieldbus in

CPX terminal

Operating modes

• Stand-alone

CPX-FMT

combination with a bus node in the

• Diagnostics and quick commission-

ing of CPX modules via handheld

• Remote controller on the fieldbus

• Remote controller on Ethernet

Programming in a global language

CODESYS provided by Festo offers a convenient user interface with the following functions:

- Integrated module libraries Library Manager for integrating further libraries
- Visualisation editor

CPX-CEC-C1 offers

- · All basic functions
- CANopen master for controlling up to 127 CANopen stations. Electric axes can be controlled in point-topoint mode

terminals and electric drive controllers from Festo:

- CPX, CPV
- CMMP-AS, CMMS-ST, etc.
- AS-Interface gateway

• Simulation mode

- Integrated project documentation
- Debugging functions for fault finding
- Configuration and parameterisation of the controller using the control configuration

CPX-CEC offers

- · All basic functions
- RS232 interface for operating external devices

Note

When using third-party devices, data communication must be programmed by the user.

System expansion

CANopen connects CPX-CEC with valve

Ethernet connects CPX-CEC with additional controllers and operator units from Festo:

- CDPX
- Camera SBO...-Q



Key features

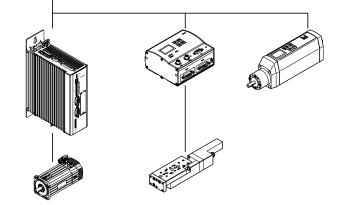
Advantages for users Increased performance Reduced costs Improved cycle times - more The extensive CODESYS function library For standardised preprocessing: reduc-CPX-CEC is ideally adapted to CPX and connectable actuators. provides diagnostics and condition es installation costs as an intelligent motion applications with up to Compatibility with almost all control remote I/O terminal to IP65/IP67 monitoring options. 31 axes. systems on the market is ensured via directly at the machine. the CPX terminal. Simple, yet efficient: decentralised structures The only one in the world to IP65 The modular I/O system with up to whether for open- and closed-loop The fully integrated automation plat-And commissioning is really easy. 512 I/Os and CAN master functionality control, stand-alone for economical auform for standard, proportional and (CPX-CEC) offers complete flexibility, tomation (e.g. of manual work stations) servo-pneumatic, sensor and motion or remote control with preprocessing. control to IP65.

Classification of CPX-CEC in the portfolio for multi-axis controllers for electric drive technology

CPX-CEC in the world of electric drive technology

Embedded controller

CPX-CEC permits the flexible connection of valve actuators and electric drives on the terminal. It is programmable in CODESYS and can, if necessary, be directly installed at the machine to IP65. The ideal complement to the gateway module CPX-CM-HPP.



Data sheet

- Industrial Ethernet
- TCP/IP
- EasyIP
- Web interface
- Email
- Data transfer

Application

cylinder operating time, air

consumption

The CODESYS controller is a modern control system for CPX terminals that enables programming with CODESYS to IEC 61131-3.

The power supply to and communication with other modules takes place via the interlinking block.

In addition to network connections, LEDs are also provided for the bus status, operating status of the PLC and CPX peripherals information, as are switching elements and a diagnostic interface for CPX-FMT.



Bus connection Communication protocols Operating modes • Fieldbus via CPX bus nodes The CPX-CEC is a remote controller that At the same time, it is possible to • Stand-alone Modbus/TCP can be connected to a higher-order PLC operate the CPX-CEC as a compact • • Remote controller, fieldbus via the bus nodes of the CPX terminal stand-alone controller directly on the • EasyIP • Remote controller, Ethernet or via Ethernet. machine. Setting options The CPX-CEC has the following interfac- For the CPX-FMT The operating mode and fieldbus The integrated web server offers a con-• Ethernet interface for IT applications es for monitoring, programming and protocol are set using the DIL switch venient means of querying data saved commissioning: • Remote diagnostics on the CPX-CEC. in the CPX-CEC. Features • Easy control of valve terminal Activation of decentralised installa-• Connection to all fieldbuses as a • Early warnings and visualisation configurations with MPA, VTSA tion systems on the basis of CPI conremote controller and for options • Diagnostics with flexible monitoring trol of applications in proportional pre-processing • Servo-pneumatic applications options for pressure, flow rate, pneumatics Control of electric actuators as •

individual axes via CANopen

(CPX-CEC-C1/-M1)

• AS-Interface control via gateway

→ Internet: www.festo.com/catalogue/...

Data sheet

General technical data				
Protocol		CODESYS Level 2		
		EasyIP		
		Modbus TCP		
		TCP/IP		
Processing time		Approx. 200 µs/1 k instructions		
Programming software		CODESYS provided by Festo		
Programming language		To IEC 61131-3		
		Sequential function chart (SFC)		
		Instruction list (IL)		
		Function chart (FCH), additional continuous function chart (CFC)		
		Ladder diagram (LD)		
		Structured text (ST)		
Programming	Operating language	German, English		
	Support for file handling	Yes		
Device-specific diagnostics		Diagnostic memory		
		Channel and module-oriented diagnostics		
		Undervoltage/short-circuit modules		
LED displays	Bus-specific	TP: Link/traffic		
	Product-specific	RUN: PLC status		
		STOP: PLC status		
		ERR: PLC runtime error		
		PS: Electronics supply, sensor supply		
		PL: Load supply		
		SF: System fault		
		M: Modify/forcing active		
IP address setting		DHCP		
		Via CODESYS		
		Via MMI		
Function blocks		CPX diagnostic status, conv CPX diagnostic trace, read CPX module diagno		

Function blocks		CPX diagnostic status, copy CPX diagnostic trace, read CPX module diagnostics, and more		
Dimensions (including interlinking block) W x L x H [mm]		50 x 107 x 55		

Materials

Housing	Reinforced PA		
	PC		
Note on materials	RoHS-compliant		

Operating and environmental conditions

Ambient temperature	[°C]	-5+50
Storage temperature	[°C]	-20 +70
Relative humidity	[%]	95, non-condensing
Corrosion resistance class CRC ¹⁾		2

1) Corrosion resistance class CRC 2 to Festo standard FN 940070

Moderate corrosion stress. Indoor applications in which condensation can occur. External visible parts with primarily decorative surface requirements which are in direct contact with a normal industrial environment.

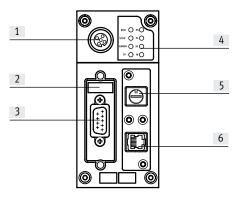
Electrical data				
Nominal operating voltage			24	
Load voltage	Nominal operating voltage	[V DC]	24	
	With pneumatics type VTSA	[V DC]	21.6 26.4	
	With pneumatics type MPA	[V DC]	18 30	
	Without pneumatics	[V DC]	18 30	
Mains buffering		[ms]	10	
Intrinsic current consumption at nominal operating voltage		[mA]	Typically 85	
Degree of protection to EN 60529			IP65, IP67	

Data sheet

Technical data				
Туре			CPX-CEC-C1	CPX-CEC-C1-V3
Additional functions			Motion functions for electric drives	Diagnostic functions RS232 communication function
CPU data	Flash	[MB]	32	32
	RAM	[MB]	32	32
	Processor	[MHz]	400	400
Control interface			CAN bus	-
Parameterisation			CODESYS V2.3	CODESYS V2.3
Configuration support			CODESYS V2.3	CODESYS V2.3
Program memory, user program		[MB]	4	4
Flags			CODESYS variable concept	·
	Remnant data	[kB]	30	30
	Global data memory	[MB]	8	8
Control elements			DIL switch for CAN termination	-
			Rotary switch for RUN/STOP	Rotary switch for RUN/STOP
Total number of axes			31	127
Ethernet	Quantity		1	· · · ·
	Connection technology		RJ45 socket, 8-pin	
	Data transmission speed	[Mbps]	10/100	
	Supported protocols		TCP/IP, EasyIP, Modbus TCP	
Fieldbus interface	Quantity		1	
	Connection technology		Sub-D plug, 9-pin	Sub-D socket, 9-pin
	Data transmission speed, can be set	[kbps]	125, 250, 500, 800, 1000	9.6 230.4
	via software			
	Supported protocols		CAN bus	RS 232 interface
	Galvanic isolation		Yes	Yes

Data sheet

Connection and display elements CPX-CEC-C1



- [1] CPX-FMT connection
- [2] DIL switch
- [3] Fieldbus interface (Sub-D plug, 9-pin)
- [4] Status LEDs, bus-specific and product-specific
- [5] RUN/STOP rotary switch
- [6] Ethernet interface (RJ45 socket, 8-pin)

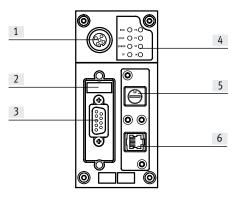
Pin allocation – CPX-CEC-C1

	Pin	Signal	Meaning			
Fieldbus interface, Sub-D plug						
	1	n.c.	Not connected			
1(+++++)5	2	CAN_L	CAN low			
6 + + + + 9	3	CAN_GND	CAN ground			
	4	n.c.	Not connected			
	5	CAN_SHLD	Connection to functional earth FE			
	6	CAN_GND	CAN ground (optional) ¹⁾			
	7	CAN_H	CAN high			
	8	n.c.	Not connected			
	9	n.c.	Not connected			
	Housing	Shielding	Plug housing must be connected to FE			
Ethernet interface, RJ45 plug						
	1	TD+	Transmitted data+			
	2	TD-	Transmitted data-			
	3	RD+	Received data+			
	4	n.c.	Not connected			
	5	n.c.	Not connected			
	6	RD-	Received data-			
	7	n.c.	Not connected			
	8	n.c.	Not connected			
	Housing	Shielding	Shielding			

1) If a servo drive is connected to an external power supply, CAN ground (optional), pin 6, cannot be used on the CPX-CEC-C1/-M1.

Data sheet

Connection and display elements CPX-CEC



- [1] CPX-FMT connection
- [2] DIL switch
- [3] RS232 interface (Sub-D socket, 9-pin)
- [4] Status LEDs, bus-specific and product-specific
- [5] RUN/STOP rotary switch
- [6] Ethernet interface (RJ45 socket, 8-pin)

Pin allocation – CPX-CEC

	Pin	Signal	Meaning
RS 232 interface, Sub-D socket			
	1	n.c.	Not connected
$5(0000)^{1}$ 9(0000)6	2	RxD	Received data
9,000076	3	TxD	Transmitted data
	4	n.c.	Not connected
	5	GND	Data reference potential
	6	n.c.	Not connected
	7	n.c.	Not connected
	8	n.c.	Not connected
	9	n.c.	Not connected
	Shielding	Shielding	Connection to functional earth
Ethernet interface, RJ45 plug			
	1	TD+	Transmitted data+
	2	TD-	Transmitted data-
	3	RD+	Received data+
	4	n.c.	Not connected
	5	n.c.	Not connected
	6	RD-	Received data-
	7	n.c.	Not connected
	8	n.c.	Not connected
	Housing	Shielding	Shielding

I

Accessories

Ordering data Designation					Part no.	Туре	
-		Fait IIU.	l ihe				
Control block Motion functions for electric drives 567347 CPX-CEC-C1 CPX-CEC-C1							
	Motion functions for electric drives RS232 communication function					CPX-CEC-C1 CPX-CEC	
Fieldbus interface							
	Sub-D plug, 9-pin, for CANopen			532219	FBS-SUB-9-BU-2x5POL-B		
	Micro style bus connection, 2xM12 for DeviceNet/CANopen				525632	FBA-2-M12-5POL	
M A	Socket for micro style connection, M12				18324	FBSD-GD-9-5POL	
	Plug for micro style connection, M12				175380	FBS-M12-5GS-PG9	
Contraction of the second seco	Open style bus connection for 5-pin terminal strip for DeviceNet/CANopen					FBA-1-SL-5POL	
A REAL	Terminal strip for open style connection, 5-pin					FBSD-KL-2x5POL	
Ethernet interface							
	RJ45 plug		Degree of protection	on IP 65, IP67	534494	FBS-RJ45-8-GS	
-	Cover for RJ45 connection Degree of protection IP 65, IP67				534496	AK-Rj45	
CALLER AND CALL	Straight plug, RJ45, 8-pin	Straight plug, M12x1, 4-pin, D-coded	Degree of protection IP20	1 m 3 m	8040451 8040452	NEBC-D12G4-ES-1-S-R3G4-ET NEBC-D12G4-ES-3-S-R3G4-ET	
and the second second				5 m	8040453	NEBC-D12G4-ES-5-S-R3G4-ET	
				10 m	8040454	NEBC-D12G4-ES-10-S-R3G4-ET	
and the se	Straight plug, RJ45, 8-pin	Straight plug, RJ45, 8-pin	Degree of protection IP20	1 m	8040455	NEBC-R3G4-ES-1-S-R3G4-ET	

Accessories

Ordering data							
Designation		Part no.	Туре				
Coverings and attachme	nts						
	Inspection cover, transparent, for Sub-D connection		533334	AK-SUB-9/15-B			
	Inscription label holder for manifold block			CPX-ST-1			
User documentation							
Manual for control block CPX-CEC German			569121	P.BE-CPX-CEC-DE			
		English	569122	P.BE-CPX-CEC-EN			