On-off/soft-start valves HE/HEE/HEP/HEL, D series





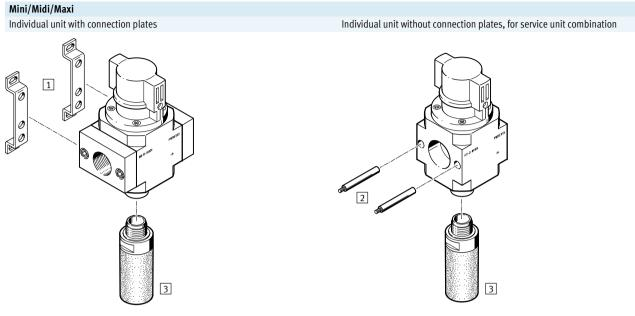
Туре		Size	Pneun	natic co	onnectio	on							Presso regula [bar]	ure Ition ra	nge	Grade [µm]	of filtra	ation	
				1	1	1			1			1	[Dai]	1	1	[huu]			
			M5	M7	G1⁄8	G1⁄4	G3⁄8	G1⁄2	G3⁄4	G1	QS4	QS6	0.5 7	0.5 12	2.5 12	0.01	1	5	40
Service units																			
FRC/FRCS		Micro				-	-	-	-	-				-	-	-	-		-
		Mini	-	-				-	-	-	-	-			-	-	-		
	U U	Midi	-	-	-					I	-	-			-	-	-		
	un L	Maxi	-	-	-	-	-				-	-			-	-	-		
Service unit con	hinations																		
FRC-K		Micro	-																
		Mini	_	-			_	-	-	-	-	-	-			-	-	_	
		Midi	-	-	-				-	-	-	-	-			-	_	-	
	1 U	Maxi	-	-	-	-	-			-	-	-	-			-	_	-	
LFR-K		Micro	-																
LFRS-K		Mini	_	-			-	-	-	-	-	-	-			-	-	-	
	Midi	-	-	-				-	-	-	-	-			-	-	-		
	Maxi	-	-	-	-	-			-	-	-	-			-	-	-		
			1																
Individual devic	es		1	1	1	1		1	1	1	r	1	1	1	1	1	1	T	
Filter		Micro				-	-	-	-	-				-	-	-	-		-
regulators		Mini	-	-				-	-	-	-	-			-	-	-		
LFR/LFRS		Midi	-	-	-					-	-	-			-	-	-	•	
	Ŷ	Maxi	-	-	-	-	-				-	-			-	-	-		
Filters	\sim	Micro				-	-	_	-	-			_	_	_	_	_		_
LF		Mini	-	-	-			_	_	-	_	-	_	_	_	_	_		
-		Midi	-	-	-	-	-			-	-	-	-	-	-	-	-	-	-
	Ī	Maxi	-	-	-	-	_				_	-	-	-	-	-	-		
Fine and micro	•	Micro	-				1	_	_		1								
filters		Mini	-	-				-	-	-	-	-	-	-	-			-	-
LFMA/LFMB	Ú	Midi	_	_	-					_	_	_	_	_	_			_	_
	Ų	Maxi	-	-	-	-	-	-			-	-	-	-	-	-	-	-	-
Active carbon		Micro	-	1	1	1	I		-		I	1	1	1	1	-		I	L
filters		Mini	-	-				-	-	-	-	-	-	-	-	-	-	-	-
LFX	Ü	Midi	_	-	_					-	_	-	-	-	-	-	-	-	_
	Ų	Maxi	-	-	-	-	-				_	-	-	-	-	-	_	-	-
Filter		Micro	_	I	I	I	I				I	I	I	I	I	I	I	I	I
combinations	Mini	-	-				-	-	-	-	-	-	-	_			-	-	
	Ŭ.	Midi	-	-	-					-	_	-	-	-	-			-	-
		Maxi	-	-	-	-	-				-	-	-	-	-			-	-
	1		1	1	1	1	1	L	1	1	1	1	1	1	1	1	1	1	1
Pressure	\mathbf{Q}	Micro				-	-	-	-	-				-	-	-	-	-	-
regulators LR/LRS		Mini	-	-				-	-	-	-	-			-	-	-	-	-
		Midi	-	-	-					-	-	-			-	-	-	-	-
		Maxi	-	-	-	-	-				-	-			-	-	-	-	-

Туре	Size	Bowl g	guard	Conde	nsate di	rain	Pressu indica		Actua	tor lock	Supply	y voltage	e	Options			→ Page/ Internet
		Metal bowl guard	Plastic bowl	Manual rotary	Semi-automatic	Fully automatic	With pressure gauge	Without pressure gauge	Rotary knob with detent	Rotary knob with integrated lock	24 V DC	110 V AC	230 V AC	Directly actuated pressure regulator with integrated return flow function	Pilot actuated pressure regulator with integrated return flow function	Differential pressure indicator	
Service units																	
FRC/FRCS	Micro	-				-				-	-	-	-	-	-	-	frc
	Mini		-		-						-	-	-	-	-	-	
	Midi		-		-						-	-	-	-	-	-	
	Maxi		-		-						-	-	-			-	
Service unit cor																	free
FRC-K	Micro	-		-		-	-		-		_		1				frc
	Mini		-		-			-		-		-	-	-	-	-	-
	Midi Maxi		-		-			-		-		-	-	-	-	-	-
		-	-		-			-		-		-	-			-	16-
LFR-K LFRS-K	Micro			-		-			-	_	_		1	T			lfr
LFKS-K	Mini Midi		-		-			-				-	-	-	-	-	
	Maxi		-		-			-				-	-	-	-	-	-
	INIAXI		-		-			-				-	-			-	
Individual devic	- 65																
Filter	Micro	-				_				_	-	-	-	-	_	-	lfr
regulators	Mini		-		_						-	-	-	-	_	-	
LFR/LFRS	Midi		-		-						-	-	-	-	-	-	-
	Maxi		-		-						-	-	-			-	
		1	1		1	1	1	1				I		1			
Filters	Micro	-				-	-	-	-	-	-	-	-	-	-	-	lf
LF	Mini		-		-		-	-	-	-	-	-	-	-	-	-	
	Midi		-		-		-	-	-	-	-	-	-	-	-	Ι	
	Maxi		-		-		-	-	-	-	-	-	-	-	-	Ι	
Fine and micro	Micro	-	1	1	T	1	1	1	1	1	1	1	1	1	1		lfma, lfmb
filters	Mini		-		-		-	-	-	-	-	-	-	-	-		4
LFMA/LFMB	Midi		-		-		-	-	-	-	-	-	-	-	-		-
	Maxi		-		-		-	-	-	-	-	-	-	-	-		
Active carbon	Micro	-									1		1	1	1	1	lfx
filters	Mini		-	-	-	-	-	-	-	-	-	-	-	-	-	-	-
LFX	Midi		-	-	-	-	-	-	-	-	-	-	-	-	-	-	_
	Maxi		-	-	-	-	-	-	-	-	-	-	-	-	-	-	16.1
Filter	Micro	-	1	-	1	-		1	1		1		1		1	-	lfmba
combinations	Mini		-		-		-	-	-	-	-	-	-	-	-		
LFMBA	Midi		-		-		-	-	-	-	-	-	-	-	-		-
	Maxi		-		-		-	-	-	-	-	-	-	-	-		
Proceure	Micro					1	_	_	_		1		1		1		Ir
Pressure		-	-	-	-	-				-	-	-	-	-	-	-	lr
regulators Mini – – – – – – – – LR/LRS Midi – – – – –						-	-	-		-		-					
LALLAS	Midi	-	-	-	-	-					-	-	-		-		
	Maxi	-	-	-	-	-					-	-	-			-	

Туре		Size	Pneumat connecti										Pressure regulatio [bar]		
			ME		C1 /	61/	634	61/	C 3/	64	054	054	0.5 	0.5	
Individual devic			M5	M7	G1⁄/8	G1⁄4	G3⁄/8	G1⁄2	G¾	G1	QS4	QS6	7	12	
Pressure	les	Micro	-												
regulators		Mini	_	_	_		-	-	_	_	_	-			
LRB/LRBS		Midi	-	_	_	-		_	_	_	_	_			
,	No.	Maxi	-	1	1	1	_	1	1	1	1	I			
Pressure	\bigcirc	Micro	Micro –												
regulator		Mini	-	-	-			-	-	-	-	-			
combinations		Midi	-	-	-	-			-	-	-	-			
LRB-K		Maxi	-		·	·		I				·	ч	·	
Lubricators		Micro				-	-	-	-	-			-	-	
LOE		Mini	-	-				-	-	-	-	-	-	-	
		Midi	-	-	-					-	-	-	-	-	
	U	Maxi	-	-	-	-	-				-	-	-	-	
On-off valves	~	Micro													
HE		Mini	-	1				_	1	1	1				
ΠĽ		Midi	-	-	-	-		-	-			-	-	-	
		Maxi	-	-	-	_	_		-		-	-	-	_	
On-off valves,		Micro	-						-	-			_	_	
electrical		Mini	_	-				-	-	-	-	_	-	_	
HEE		Midi	-	-	-					-	-	-	-	_	
		Maxi	-	-	-	-	-				-	-	-	_	
On-off valves,		Micro	-												
pneumatic		Mini	-	-				-	-	-	-	-	-	-	
HEP		Midi	-	-	-					-	-	-	-	-	
		Maxi	-	-	-	-	-				-	-	-	-	
Soft-start		Micro	-											•	
valves		Mini	-	-				-	-	-	-	-	-	-	
HEL		Midi	-	-	-					-	-	-	-	-	
		Maxi	-	-	-	-	-				-	-	-	-	
	~		1												
Membrane air		Micro	-												
dryers		Mini	-												
LDM1		Midi Maxi	-	_	_	-	-				-	-	-	_	
		ινιαλί	-	_			_	-	-	-	-		_	_	
Branching		Micro	-												
modules		Mini	-	-				_	-	-	-	-	-	-	
modules FRM		Midi	-	-	_					-	-	-	-	-	
		Maxi	-	-	-	-	-				-	-	-	-	
Distributor		Micro	-	-	-	-	-	-	-	-	-	-	-	-	
block		Mini	-	-	-	-	-	-	-	-	-	-	-	-	
FRZ		Midi	-	-	-	-	-	-	-	-	-	-	-	-	
	1 .	Maxi	-	-	-	-	-	-	-	-	-	-	-	-	

Туре	Size	Bowl guar	ď	Pressure i	ndication	Actuator l	ock	Supply vo	oltage		Options		→ Page/ Internet
		Metal bowl guard	Plastic bowl	With pressure gauge	Without pressure gauge	Rotary knob with detent	Rotary knob with integrated lock	24 V DC	110 V AC	230 V AC	Non-return function	Pressure switch	
Individual devi	ces												
Pressure	Micro	-											lrb
regulators	Mini	-	-	-				-	-	-	-	-	
LRB/LRBS	Midi	-	-	-				-	-	-	-	-	
	Maxi	-	-	1			1	1	1			1	
Pressure	Micro	-											lrb
regulator	Mini	-	-	-			-	-	-	-	-	-	1
combinations	Midi	-	-	-			-	-	-	-	-	-	1
LRB-K	Maxi	-	-	1	1	1	1	1	1	I	1	1	
Lubricators	Micro					_		<u> </u>					loe
LUDIICALOIS		-		-			-	-	-	-	-	-	lue
LUE	Mini		-	-		-	-	-	-	-	-	-	
	Midi		-	-		-	-	-	-	-	-	-	
	Maxi		-	-		-	-	-	-	-	-	-	
On-off valves	Micro	-											6
HE	Mini	-	-	-			-	-	-	-	-	-	
	Midi	-	-	-			-	-	-	-	-	-	
	Maxi	-	-	-			-	-	-	-	-	-	
On-off valves,	Micro	-											12
electrical	Mini	-	-	-		-	-				-	-	
HEE	Midi	-	-	-		-	_				-	_	-
	Maxi	-	-	-		-	_				-	_	-
On-off valves,	Micro	-	1		1								18
pneumatic	Mini	_	-	-		_	_	_	-	-	-	_	-
HEP	Midi	_	_	_		_	_	_	_	-	-	_	_
	Maxi	_	_	_		-	_	_	_	_	_	-	_
Soft-start	Micro	-			_								24
valves	Mini	-	-	-		-	-	-	-	-	-	-	1 .
HEL	Midi	-	-	-	-	-	-	-	-	-	-	-	-
	Maxi	_	-	_	-	-	-	_	_	-	-	-	-
Membrane air	Micro	-											ldm1
dryers	Mini	-											
LDM1	Midi	-											
	Maxi		-	-		-	-	-	-	-	-	-	
Branching	Micro	_											frm
modules	Mini	_	-	-		-	-	-	-	-			1
FRM	Midi	_	_	_	-	_	_	_	_	-	-	-	-
	Maxi										-		-
Distribute		-	-	-		-	-	-	-	-			fra
Distributor	Micro	-	-	-		-	-	-	-	-	-	-	frz
block	Mini	-	-	-		-	-	-	-	-	-	-	-
FRZ	Midi	-	-	-		-	-	-	-	-	-	-	4
	Maxi	-	-	-		-	-	-	-	-	-	-	

On-off valves HE, D series, metal design Peripherals overview



Mounting attachments and accessories					
	Individual unit		Combination		→ Page/
	with connection	without connection	with connection	without connection	Internet
	plates	plates	plates	plates	
1 Mounting bracket HFOE		-		-	hfoe-d
2 Threaded pin (included in scope of delivery) FRB	-	-			frb-d
3 Silencer U					35

On-off valves HE, D series, metal design Type codes

On-off valves HE, D series, metal design

Technical data

- N Flow rate 1,000 ... 6,500 l/min - ↓ - Temperature range
 - Temperature range
 -10 ... +60 °C

Operating pressure
 0 ... 16 bar



- 3/2-way manual shut-off valve The unit is vented when switched
- off • Ducted exhaust possible via a
- bucted exhaust possible via a threaded connection
- The switching position is recognisable
- Commercially available padlock can be used for security

General technical data															
Size	Mini				Midi					Maxi	Maxi				
Pneumatic connection 1, 2	G1⁄8	G1⁄4	G3⁄/8	_1)	G1⁄4	G3⁄8	G1⁄2	G3⁄4	_1)	G1⁄2	G3⁄4	G1	_1)		
Pneumatic connection 3	G1⁄/8				G1⁄4					G3⁄8					
Design	Piston s	pool valv	e												
Actuation type	Manual														
Type of mounting	Via acce	essories													
	In-line i	In-line installation													
Assembly position	Any														
Air purity class at the output	Compre	ssed air i	n accorda	ance with	SO 8573	-1:2010 [7:4:4]								
	Inert gas	ses													
Valve function	3/2-way	valve, bi	stable												
Manual override	None														
Exhaust function	No flow control														
Direction of flow	Non-reversible														
Sealing principle	Soft														

1) Without connecting plates

Note: This product conforms to ISO 1179-1 and to ISO 228-1

Flow rate characteristic values

Mini									
			Midi				Maxi		
G1⁄8	G1⁄4	G3⁄8	G1⁄4	G3⁄8	G1⁄2	G3⁄4	G1⁄2	G3⁄4	G1
Standard nominal flow rate qnN ¹⁾ [l/min]									
1,000	1,500	1,600	2,600	3,200	3,600	3,800	5,600	6,000	6,500
4.4	7.2	7.5	9.9	15.7	17	17.3	23.7	26.8	25.9
0.44	0.28	0.27	0.45	0.3	0.3	0.42	0.32	0.35	0.37
	1,000	1,000 1,500 4.4 7.2	1,000 1,500 1,600 4.4 7.2 7.5	1,000 1,500 1,600 2,600 4.4 7.2 7.5 9.9	1,000 1,500 1,600 2,600 3,200 4.4 7.2 7.5 9.9 15.7	1,000 1,500 1,600 2,600 3,200 3,600 4.4 7.2 7.5 9.9 15.7 17	1,000 1,500 1,600 2,600 3,200 3,600 3,800 4.4 7.2 7.5 9.9 15.7 17 17.3	1,000 1,500 1,600 2,600 3,200 3,600 3,800 5,600 4.4 7.2 7.5 9.9 15.7 17 17.3 23.7	1,000 1,500 1,600 2,600 3,200 3,600 3,800 5,600 6,000 4.4 7.2 7.5 9.9 15.7 17 17.3 23.7 26.8

1) Measured at p1 = 6 bar and $\Delta p = 1$ bar.

On-off valves HE, D series, metal design Technical data

Operating and environmental conditions

1 0	
Operating pressure [bar]	016
Operating medium	Compressed air in accordance with ISO 8573-1:2010 [7:4:4]
	Inert gases
Note on operating/pilot medium	Operation with lubricated medium possible (in which case lubricated operation will always be required)
Ambient temperature [°C]	-10 +60
Temperature of medium [°C]	-10 +60
Corrosion resistance class CRC ¹⁾	2
Maritime classification	See certificate ²⁾

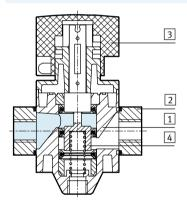
Corrosion resistance class CRC 2 to Festo standard FN 940070
 Moderate corrosion stress. Indoor applications in which condensation may occur. External visible parts with primarily decorative requirements for the surface and which are in direct contact with the ambient atmosphere typical for industrial applications.

Additional information www.festo.com/sp → Certificates.

Weight [g]			
Size	Mini	Midi	Maxi
On-off valve	192	511	796

Materials

Sectional view



On-off valve							
1 Housing	Die-cast aluminium						
2 Connecting plates	Die-cast zinc						
3 Rotary knob	PA						
4 Piston	Stainless steel						
– Seals	NBR						
Note on materials	RoHS-compliant						

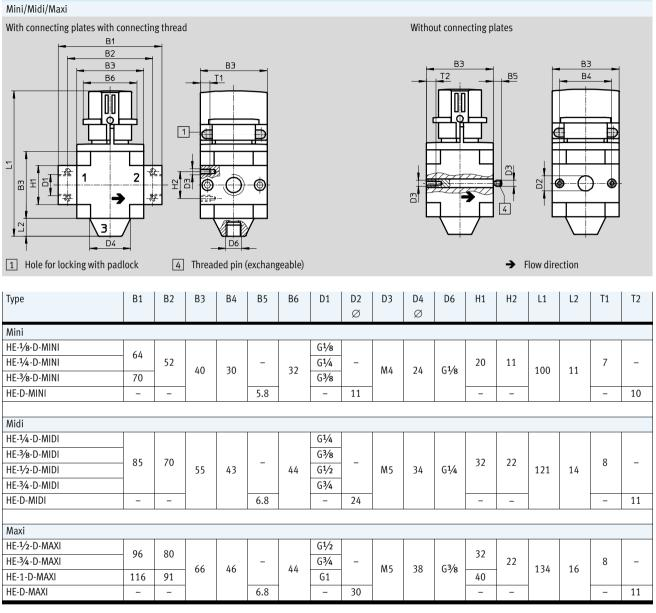
On-off valves HE, D series, metal design

Technical data

Dimensions

FESTO

Download CAD data → www.festo.com

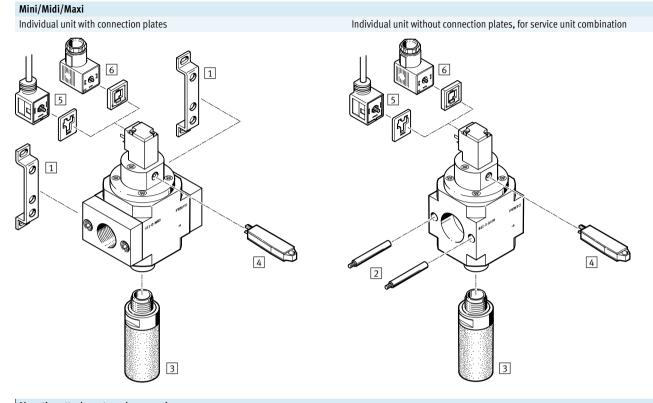


Note: This product conforms to ISO 1179-1 and to ISO 228-1

On-off valves HE, D series, metal design Technical data

Ordering dat	Ordering data								
3/2-way valv	e, normally closed								
Size	Connection	Part No.	Туре						
Without conr	ecting plates								
Mini	-	170681	HE-D-MINI						
Midi	-	170682	HE-D-MIDI						
Maxi	-	170683	HE-D-MAXI						
Connecting p	lates with connecting thr	read							
Mini	G1⁄8	162806	HE-½-D-MINI						
	G1⁄4	162807	HE-¼-D-MINI						
	G3⁄8	162808	HE-3/8-D-MINI						
Midi	G1⁄4	186513	HE-1/4-D-MIDI						
	G3⁄8	162809	HE-3%-D-MIDI						
	G1/2	162810	HE-½-D-MIDI						
	G3⁄4	162811	HE-3/4-D-MIDI						
Maxi	G1⁄2	186514	HE-1/2-D-MAXI						
	G3⁄4	162812	HE-¾-D-MAXI						
	G1	162813	HE-1-D-MAXI						

On-off valves HEE, D series, metal design Peripherals overview



Mounting attachments and accessories	Individual unit		Combination		→ Page/
	with connection	without connection	with connection	without connection	Internet
	plates	plates	plates	plates	
1 Mounting bracket HFOE		-		-	hfoe-d
2 Threaded pin (included in scope of delivery) FRB	-	-			frb-d
3 Silencer U					35
4 Manual override tool, non-detenting AHB-MD/MF/MY					-
5 Plug socket with cable KMEB-1					35
6 Plug socket MSSD-EB	•				35

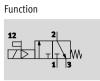
On-off valves HEE, D series, metal designType codes

		HEE	7-	1/4]_[D)	_	MIDI	٦-	110
			1	L	1 '						L
Basic f	unction										
HEE	On-off valve, electrical										
Pneum	atic connection										
MINI/N	IIDI/MAXI				_						
	Without connecting plates										
MINI											
1/8	Connecting plates with connecting thread G1/8										
1/4	Connecting plates with connecting thread G ¹ / ₄										
3⁄8	Connecting plates with connecting thread G ³ / ₈										
MIDI											
MIDI 1⁄4	Connecting plates with connecting thread G ¹ / ₄										
¹ /4 3/8	Connecting plates with connecting thread G ³ / ₈										
1/2	Connecting plates with connecting thread G ¹ / ₂										
3/4	Connecting plates with connecting thread G ³ / ₄										
74											
MAXI											
1/2	Connecting plates with connecting thread G ¹ /2										
3⁄4	Connecting plates with connecting thread G3⁄4										
1	Connecting plates with connecting thread G1										
Series											
D	Series]			
Size											
MINI	Grid dimension 40 mm (without connecting plat									-	
MIDI	Grid dimension 55 mm (without connecting plat										
MAXI	Grid dimension 66 mm (without connecting plat	tes)									
Voltag	e										
24	Supply voltage 24 V DC										
110	Supply voltage 110 V AC										
230	Supply voltage 230 V AC										

On-off valves HEE, D series, metal design

Technical data

FESTO





- Temperature range −10 … +60 °C
- Operating pressure 2.5 ... 16 bar



- Electrical on-off valve for pressurising and venting pneumatic installations
- Three voltage ranges can be selected
- Ducted exhaust possible via a threaded connection with silencer
- Manual override via pushing and detenting (using override tool AHB-MD/MF/MV)
- Solenoid head can be repositioned by 4 x 90°

• With solenoid coil without plug socket

General technical data

Size	Mini				Midi					Maxi			
Pneumatic connection 1, 2	G1⁄/8	G1⁄4	G3⁄8	_1)	G1⁄4	G3⁄/8	G1⁄2	G3⁄4	_1)	G1⁄2	G3⁄4	G1	_1)
Pneumatic connection 3	G1⁄8				G1⁄4		1		1	G3⁄8	1		
Design	Piston	spool val	ve										
Actuation type	Electric	al											
Type of mounting	Via acc	essories											
	In-line	installati	on										
Assembly position	Any												
Air purity class at the output	Compre	essed air	in accord	ance with	ISO 857	3-1:2010	[7:4:4]						
	Inert ga	ises											
Valve function	3/2-wa	y valve, s	ingle sole	noid, clo	sed								
Signal status display	Via acc	essories											
Manual override	Detenti	ing											
Exhaust function	No flow	control											
Type of reset	Mechai	nical spri	ng										
Type of control	Piloted												
Direction of flow	Non-rev	versible											
Sealing principle	Soft												

Without connecting plates
 I Note: This product conforms to ISO 1179-1 and to ISO 228-1

Electrical data

Coil characteristics	24	24 V DC: 3.0 W; perm. voltage fluctuations ±10%
	110	110 V AC: 50/60 Hz; pick-up power 5.0 W; holding power 3.7 W; perm. voltage fluctuations ±10%
	230	230 V AC: 50/60 Hz; pick-up power 5.0 W; holding power 3.7 W; perm. voltage fluctuations -14%/+10%
Electrical connection		Plug to EN 175301-803, type C
Protection class for solen	oid coil	IP65
Duty cycle	[%]	100

On-off valves HEE, D series, metal design Technical data

FESTO

Flow rate characteristic values										
Size	Mini			Midi				Maxi		
Pneumatic connection 1, 2	G1⁄8	G1⁄4	G3⁄8	G1⁄4	G3⁄8	G1⁄2	G3⁄4	G1⁄2	G3⁄4	G1
Standard nominal flow rate qnN ¹⁾ [l,	/min]									
In main flow direction 1	1,000	1,500	1,600	2,600	3,200	3,600	3,800	5,600	6,000	6,500
In relief direction 2	1,000			2,000				3,000		
C value [l/s*bar]										
In main flow direction 1	4.4	7	7.3	9.7	15.7	17	17.3	24.2	28	27.6
		÷	·				·	÷		
b value										
	0.44	0.31	0.28	0.47	0.33	0.3	0.41	0.3	0.32	0.32

1) Measured at p1 = 6 bar and $\Delta p = 1$ bar.

Operating and environmental conditions	5		
Supply voltage	24 V DC	110 V AC	230 V AC
Operating pressure [bar]	2.5 16		
Operating medium	Compressed air in accordance with ISO	8573-1:2010 [7:4:4]	
	Inert gases		
Note on operating/pilot medium	Operation with lubricated medium possi	ble (in which case lubricated operation w	vill always be required)
Ambient temperature [°C]	-10 +60		
Temperature of medium [°C]	-10 +60		
Corrosion resistance class CRC ¹⁾	2		
CE marking (see declaration of	-	To EU Low Voltage Directive	
conformity) ²⁾			
Maritime classification	See certificate ²⁾		-

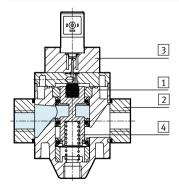
1) Corrosion resistance class CRC 2 to Festo standard FN 940070 Additional information www.festo.com/sp → Certificates.

Weight [g]

weight [5]			
Size	Mini	Midi	Maxi
On-off valve	223	500	800

Materials

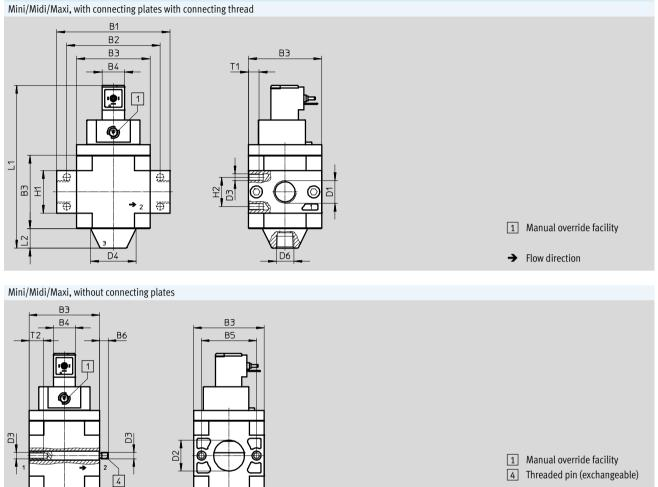
Sectional view



On-o	ff valve	
1	Housing	Die-cast aluminium
2	Connecting plates	Die-cast zinc
3	Solenoid and intermediate plate	PA
4	Piston	Stainless steel
-	Seals	NBR
Note	on materials	RoHS-compliant

On-off valves HEE, D series, metal design Technical data

Dimensions



→ Flow direction

FESTO

Download CAD data → www.festo.com

Туре	B1	B2	B3	B4	B5	B6	D1	D2 Ø	D3	D4 Ø	D6	H1	H2	L1	L2	T1	T2
Mini																	
HEE-1/8-D-MINI	64						G1⁄8										
HEE-1/4-D-MINI	04	52	40	17	30	-	G1⁄4	-	M4	24	G1⁄8	20	11	104	11	7	-
HEE-3/8-D-MINI	70		40	17	50		G3⁄8		1114	24	048			104	11		
HEE-D-MINI	-	-				5.8	-	11				-	-			-	10
Midi																	
HEE-1/4-D-MIDI							G1⁄4										
HEE-3/8-D-MIDI	0.5	70					G3⁄/8					32	22			8	
HEE-1/2-D-MIDI	85	70	55	17	43	-	G1⁄2	-	M5	34	G1⁄4	32	22	122	14	ð	-
HEE-3/4-D-MIDI							G3⁄4										
HEE-D-MIDI	-	-				6.8	-	24				-	-			-	11
Maxi																	
HEE-1/2-D-MAXI	96	80					G1⁄2					32					
HEE-3/4-D-MAXI	90	00	66	17	46	-	G3⁄4	-	M5	38	C3/2	52	22	125	16	8	-
HEE-1-D-MAXI	116	91	00	1/	40		G1		1015	30	G3⁄8	40	1	135	10		
HEE-D-MAXI	-	-	1			6.8	-	30	1			-	-	1		-	11

● Note: This product conforms to ISO 1179-1 and to ISO 228-1

16

On-off valves HEE, D series, metal design Technical data

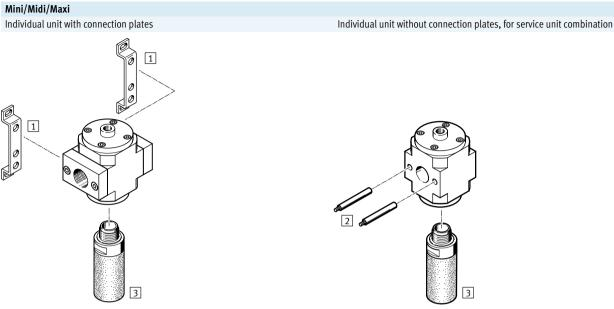
.

Ordering dat	ta						
3/2-way valv	e, normally closed						
Size	Connection	24 V DC		110 V A	IC	230 V AC	
		Part No.	Туре	Part No	. Туре	Part No.	Туре
Without conr	necting plates						
Mini	-	172956	HEE-D-MINI-24	172957	7 HEE-D-MINI-110	172958	HEE-D-MINI-230
Midi	-	172959	HEE-D-MIDI-24	172960) HEE-D-MIDI-110	172961	HEE-D-MIDI-230
Maxi	-	172962	HEE-D-MAXI-24	172963	B HEE-D-MAXI-110	172964	HEE-D-MAXI-230
Mini	G1/8 G1/4	165068 165071	HEE-1/8-D-MINI-24 HEE-1/4-D-MINI-24	165069 165072	2 HEE-1/4-D-MINI-110	165070 165073	HEE-1/8-D-MINI-230 HEE-1/4-D-MINI-230
Midi	G ³ /8	165074 186515	HEE- ³ / ₈ -D-MINI-24 HEE- ¹ / ₄ -D-MIDI-24	16507 186517		172940 186516	HEE- ³ /8-D-MINI-230 HEE- ¹ /4-D-MIDI-230
Mildi	G ³ /8	172941	HEE-3/8-D-MIDI-24	172942		172943	HEE-3/8-D-MIDI-230
	G1⁄2	172944	HEE-1/2-D-MIDI-24	17294	5 HEE-1/2-D-MIDI-110	172946	HEE-1/2-D-MIDI-230
	G3⁄4	172947	HEE-¾-D-MIDI-24	172948	B HEE-3/4-D-MIDI-110	172949	HEE-3/4-D-MIDI-230
Maxi	G1⁄2	186518	HEE-1/2-D-MAXI-24	186520) HEE-1/2-D-MAXI-110	186519	HEE-1/2-D-MAXI-230
	G3⁄4	172950	HEE-¾-D-MAXI-24	172951	L HEE-¾-D-MAXI-110	172952	HEE-3/4-D-MAXI-230
	G1	172953	HEE-1-D-MAXI-24	172954	HEE-1-D-MAXI-110	172955	HEE-1-D-MAXI-230



.

On-off valves HEP, D series, metal design Peripherals overview




Mou	inting attachments and accessories					
		Individual unit		Combination		→ Page/
		with connection	without connection	with connection	without connection	Internet
		plates	plates	plates	plates	
1	Mounting bracket HFOE		-		-	hfoe-d
2	Threaded pin (included in scope of delivery) FRB	-	-			frb-d
3	Silencer U					35

On-off valves HEP, D series, metal design Type codes

	[HEP
Basic	unction	
HEP	On-off valve, pneumatic	
Pneum	natic connection	
MINI/N	AIDI/MAXI	
	Without connecting plates	
MINI		
1/8	Connecting plates with connecting thread G ¹ /8	
1/4	Connecting plates with connecting thread G ¹ / ₄	
3⁄8	Connecting plates with connecting thread G ³ /8	
MIDI		
1/4	Connecting plates with connecting thread G ¹ ⁄ ₄	
3/8	Connecting plates with connecting thread G ³ /8	
1/2	Connecting plates with connecting thread G ¹ /2	
3⁄4	Connecting plates with connecting thread G3⁄4	
MAXI		
1/2	Connecting plates with connecting thread G ¹ /2	
3⁄4	Connecting plates with connecting thread G3⁄4	
1	Connecting plates with connecting thread G1	
Series		
D	Series	
Size		
MINI	Grid dimension 40 mm (without connecting plate	
MIDI	Grid dimension 55 mm (without connecting plate	
MAXI	Grid dimension 66 mm (without connecting plate	es)

On-off valves HEP, D series, metal design Technical data

Function 12 -|:)



Operating pressure 0 ... 16 bar



- Pneumatically actuated on-off valve for pressurising and venting pneumatic installations
- The valve can be used as a single unit or in combination with other D series modules

General technical data													
Size	Mini	Mini Midi						Maxi					
Pneumatic connection 1, 2	G1⁄/8	G1⁄4	G3⁄8	_1)	G1⁄4	G3⁄8	G1⁄2	G3⁄4	_1)	G1⁄2	G3⁄4	G1	_1)
Pneumatic connection 3	G1⁄/8				G1⁄4	÷				G3⁄8			
Pilot air connection 12	G1⁄8												
Design	Piston s	pool valv	/e										
Actuation type	Pneuma	tic											
Type of mounting	Via accessories												
	In-line installation												
Assembly position	Any												
Air purity class at the output	Compre	ssed air	in accorda	nce with I	SO 8573	3-1:2010 []	7:4:4]						
	Inert gas	ses											
Valve function	3/2-way	valve, s	ingle solen	oid, close	ed								
Manual override	None												
Exhaust function	No flow control												
Type of actuation	Mechanical spring												
Direction of flow	Non-rev	ersible											
Sealing principle	Soft												

1) Without connecting plates ↓ • Note: This product conforms to ISO 1179-1 and to ISO 228-1

On-off valves HEP, D series, metal design Technical data

FESTO

Flow rate characteristic values											
Size Mini				Midi				Maxi	Maxi		
Pneumatic connection 1, 2	G1⁄8	G1⁄4	G3⁄8	G1⁄4	G3⁄8	G1⁄2	G3⁄4	G1⁄2	G3⁄4	G1	
Standard nominal flow rate qnN ¹⁾ [l/	'min]										
In main flow direction 1	1,000	1,500	1,600	2,600	3,500	3,900	4,100	5,600	6,000	6,500	
In relief direction 2	800			1,900			2,400				
C value [l/s*bar]											
In main flow direction 1	4.3	7.2	7.7	10.1	15.5	16.6	16.2	24.2	28	27.6	
	·	÷									
b value											
In main flow direction 1 2	0.48	0.34	0.3	0.46	0.33	0.4	0.47	0.3	0.32	0.32	

1) Measured at p1 = 6 bar and $\Delta p = 1$ bar.

Operating and environmental conditions								
Operating pressure	[bar]	016						
Pilot pressure	[bar]	316						
Operating medium		Compressed air in accordance with ISO 8573-1:2010 [7:4:4]						
		Inert gases						
Note on operating/pilot medi	um	Operation with lubricated medium possible (in which case lubricated operation will always be required)						
Ambient temperature	[°C]	-10 +60						
Temperature of medium	[°C]	-10 +60						
Corrosion resistance class CF	RC ¹⁾	2						
Maritime classification		See certificate ²⁾						

Corrosion resistance class CRC 2 to Festo standard FN 940070
 Moderate corrosion stress. Indoor applications in which condensation may occur. External visible parts with primarily decorative requirements for the surface and which are in direct contact with the ambient atmosphere typical for industrial applications.

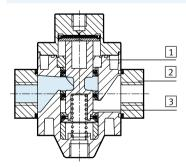
Additional information www.festo.com/sp → Certificates.

Waight [g]

weight [g]			
Size	Mini	Midi	Maxi
On-off valve	223	500	800

Materials

Sectional view

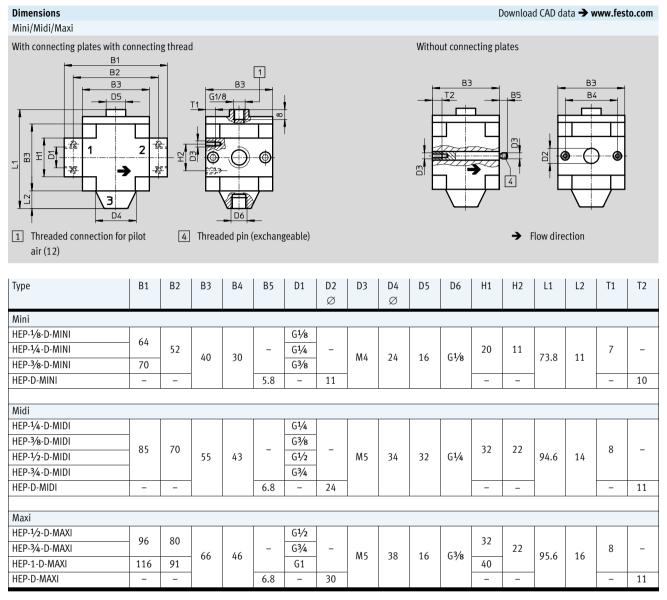


On-off valve								
Die-cast aluminium								
Die-cast zinc								
Stainless steel								
NBR								
RoHS-compliant								
-								

On-off valves HEP, D series, metal design

FESTO

Technical data

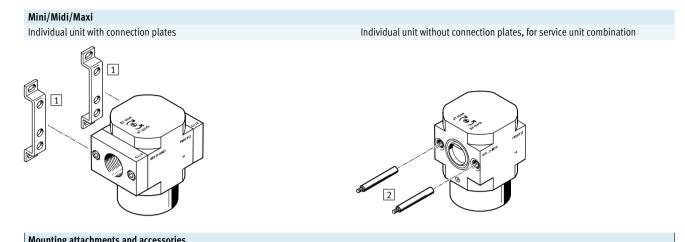


● Note: This product conforms to ISO 1179-1 and to ISO 228-1

On-off valves HEP, D series, metal design Technical data

Ordering data								
3/2-way valve, normally closed								
Size	Connection	Part No.	Туре					
With connect	ing plates							
Mini	-	193242	HEP-D-MINI					
Midi	-	193249	HEP-D-MIDI					
Maxi	-	193257	HEP-D-MAXI					
		·						
Connecting p	lates with connecting threa	ad						
Mini	Aini G ¹ ⁄8	193243	HEP-1/8-D-MINI					
	G1⁄4	193244	HEP-1/4-D-MINI					
	G3⁄8	193245	HEP-3/8-D-MINI					
Midi	G1⁄4	193250	HEP-1/4-D-MIDI					
	G3⁄8	193251	HEP-3/8-D-MIDI					
	G1⁄2	193252	HEP-1/2-D-MIDI					
	G3⁄4	193253	HEP-¾-D-MIDI					
Maxi	G1⁄2	193258	HEP-1/2-D-MAXI					
	G3⁄4	193259	HEP-3/4-D-MAXI					
	G1	193260	HEP-1-D-MAXI					

Soft-start valves HEL, D series, metal design Peripherals overview



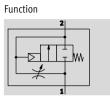
	Individual unit		Combination	→ Page/	
	with connection	without connection	with connection	without connection	Internet
	plates	plates	plates	plates	
1 Mounting bracket		-		-	hfoe-d
HFOE			_		
2 Threaded pin (included in scope of delivery)			-	_	frb-d
FRB	-	-	-	-	

Soft-start valves HEL, D series, metal design

	[HEL	- 1⁄4	— D	 MIDI
Pacie f	unction				
HEL	Soft-start valve				
Pneum	atic connection				
MINI/N	IIDI/MAXI				
	Without connecting plates				
	-				
MINI					
1⁄8	Connecting plates with connecting thread G1/8				
1/4	Connecting plates with connecting thread G ¹ / ₄				
3⁄8	Connecting plates with connecting thread G3/8				
MIDI					
1/4	Connecting plates with connecting thread G1/4				
3⁄8	Connecting plates with connecting thread G3/8				
1/2	Connecting plates with connecting thread G ¹ /2				
3⁄4	Connecting plates with connecting thread G3⁄4				
MAXI					
1⁄2	Connecting plates with connecting thread G ¹ /2				
3⁄4	Connecting plates with connecting thread G ³ ⁄ ₄				
1	Connecting plates with connecting thread G1				
Series					
D	Series				
Size					
MINI	Grid dimension 40 mm (without connecting plate				
MIDI	Grid dimension 55 mm (without connecting plate				
MAXI	Grid dimension 66 mm (without connecting plate	es)			

Soft-start valves HEL, D series, metal design

Technical data



- Flow rate
 1,000 ... 6,500 l/min
- Temperature range
 -10 ... +60 °C
 - Operating pressure
 3 ... 16 bar



The duration of the pressure build-up is adjusted using the restrictor attached to the valve cap. The output pressure p2 rises slowly in accordance with the restrictor setting. The main seat opens when the switch-through pressure is reached.

- Pneumatically actuated soft-start valve for slowly pressurising and venting pneumatic systems (for use with on-off valves HE and HEE)
- Drives are moved slowly and safely to their initial positions
- Sudden and erratic movements are avoided

FESTO

- Pressure switching approx. 50% of input pressure
- Adjustable switching time delay

General technical data													
Size	Mini	Mini Midi						Maxi					
Pneumatic connection 1, 2	G1⁄/8	G1⁄4	G3⁄/8	_1)	G1⁄4	G3⁄/8	G1⁄2	G3⁄4	_1)	G1⁄2	G3⁄4	G1	_1)
Design	Piston s	pool valv	e										
Actuation type	Pneuma	atic											
Type of mounting	Via acce	essories											
	In-line installation												
Assembly position	Any	Any											
Air purity class at the output	Compressed air in accordance with ISO 8573-1:2010 [7:4:4]												
	Inert ga	ses											
Valve function	2/2-way	/ valve, si	ngle solei	noid, close	ed								
Manual override	None												
Exhaust function	Flow co	ntrol											
Reset method	Mechan	ical sprin	g										
Type of actuation	Direct	Direct											
Direction of flow	Non-rev	ersible											
Sealing principle	Soft	Soft											

1) Without connecting plates

● Note: This product conforms to ISO 1179-1 and to ISO 228-1

Flow rate characteristic values										
Size	Mini			Midi				Maxi		
Pneumatic connection 1, 2	G1⁄8	G1⁄4	G3⁄8	G1⁄4	G3⁄8	G1⁄2	G3⁄4	G1⁄2	G3⁄4	G1
Standard nominal flow rate qnN ¹ [l/min]										
In main flow direction 1 2	1,000	1,500	1,600	2,600	3,200	3,600	3,800	5,600	6,000	6,500
C value [l/s*bar]			a.	a.						
In main flow direction 1	4.5	7.1	7.6	9	16.5	19.8	20.5	26.9	33.9	28.3
b value										
In main flow direction 1	0.46	0.41	0.3	0.59	0.39	0.37	0.48	0.36	0.38	0.54

1) Measured at p1 = 6 bar and $\Delta p = 1$ bar.

Soft-start valves HEL, D series, metal design Technical data

Operating and environmental conditions

Operating pressure [bar]	3 16
Operating medium	Compressed air in accordance with ISO 8573-1:2010 [7:4:4]
	Inert gases
Note on operating/pilot medium	Operation with lubricated medium possible (in which case lubricated operation will always be required)
Ambient temperature [°C]	-10 +60
Temperature of medium [°C]	-10 +60
Corrosion resistance class CRC ¹⁾	2
Maritime classification	See certificate ²⁾

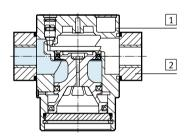
Corrosion resistance class CRC 2 to Festo standard FN 940070
 Moderate corrosion stress. Indoor applications in which condensation may occur. External visible parts with primarily decorative requirements for the surface and which are in direct contact with the ambient atmosphere typical for industrial applications.

Additional information www.festo.com/sp → Certificates.

Weight [g]									
Size	Mini	Midi	Maxi						
Soft-start valve	126	270	394						

Materials

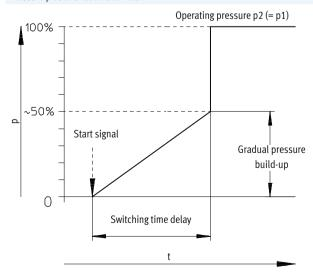
Sectional view



Soft-start valve					
1 Housing	Die-cast aluminium				
2 Connecting plates	Die-cast zinc				
– Seals	NBR				
Note on materials	RoHS-compliant				

Switching point

Pressure p as a function of time t





Soft-start valves HEL, D series, metal design

FESTO

Dimensions											Dow	nload CA	D data 🗲	www.fe	sto.com
With connecting plates with connecting thread							Without	connecti	ing plates	5					
	2 3 →														
1 Regulating screw in housi	ing	4	Threaded	pin (exch	angeabl	e)					-	Flow of	direction		
Туре	B1	B2	B3	B4	B5	D1	D2 Ø	D3	D6	H1	H2	L1	L2	T1	T2
Mini															
HEL-1/8-D-MINI	64					G1⁄/8									
HEL-1/4-D-MINI		52	40	30	-	G1⁄4	-	M4	30	20	11	56	16	7	-
HEL-3/8-D-MINI	70		40	50		G3⁄/8			50			50	10		
HEL-D-MINI	-	-			5.8	-	11			-	-			-	10
Midi				1		C1/			1				1	[
HEL-1/4-D-MIDI HEL-3/8-D-MIDI						G1⁄4 G3⁄8									
	85	70		12	-		-	145	50	32	22	77	22	8	-
HEL-1/2-D-MIDI HEL-3/4-D-MIDI			55	43		G ¹ /2 G ³ /4		M5	50			77	22		
HEL-04-0-MIDI	_	_			6.8	- 09/4	24	-		_	_	-		_	11
	-	_			0.0	-	24			-	_			-	11
Maxi															
HEL-1/2-D-MAXI						G1⁄2									
HEL-3/4-D-MAXI	96	80			-	G3⁄4	-			32	22			8	-
HEL-1-D-MAXI	116	91	66	46		G1		M5	50	40	-	89	23		
HEL-D-MAXI	_	-			6.8	_	30	1		_	-	ł		_	11

Note: This product conforms to ISO 1179-1 and to ISO 228-1

Soft-start valves HEL, D series, metal design

Ordering dat	a		
2/2-way valv	e, normally closed		
Size	Connection	Part No.	Туре
Without conr	necting plates		
Mini	-	170690	HEL-D-MINI
Midi	-	170691	HEL-D-MIDI
Maxi	-	170692	HEL-D-MAXI
		÷	
Connecting p	lates with connecting thre	ead	
Mini	G1⁄8	165076	HEL-1/8-D-MINI
	G1⁄4	165077	HEL-1/4-D-MINI
	G3⁄8	165078	HEL-3/8-D-MINI
Midi	G1⁄4	186521	HEL-1/4-D-MIDI
	G3⁄8	165079	HEL-3/8-D-MIDI
	G1/2	165080	HEL-1/2-D-MIDI
	G3⁄4	165081	HEL-3/4-D-MIDI
Maxi	G1⁄2	186522	HEL-1/2-D-MAXI
	G3⁄4	165082	HEL-3/4-D-MAXI
	G1	165083	HEL-1-D-MAXI



On-off valves HE, D series, polymer Product range overview D series service units, polymer

Туре		Size	Pneumatic connection		Pressure regulation range [bar]	Grade of filtration [µm]			
			G1⁄4	G1⁄2	0.5 7	5	40		
Service units	-								
FRC		Mini	•	-	•	•			
Service unit cor	mbinations								
FRC-K		Mini	•	_	•	_			
LFR-K		Mini	•	_		_	•		
Individual devi	coc								
Filter regulators LFR	tes	Mini	•	_	•	•	•		
Pressure regulators LR		Mini	•	_	•	-	_		
Pressure regulator combinations LRB-K		Mini	-	•	•	-			
On-off valves HE		Mini		_	_	_	_		

On-off valves HE, D series, polymer Product range overview D series service units, polymer

		-	
_			
-	<u> </u>		

Туре	Size	Condensate drain		Pressure displa	ressure display		Actuator lock Regulating functi		→ Page/ Internet	
		Manual rotary	Semi-automatic	With pressure gauge	Without pressure gauge	Rotary knob with detent	With secondary venting	With return flow function		
Service units									l.	
FRC	Mini				-				frc	
Service unit co	mbinations									
FRC-K	Mini	•	-	-	-	•			frc	
LFR-K	Mini	•	-	•	_	•	•	•	lfr	
Individual devi	ces									
Filter	Mini								lfr	
regulators LFR		•	-	-	•	-	-	•		
Pressure regulators LR	Mini	-	_		•				lr	
Pressure regulator combinations LRB-K	Mini	-	_	_	•	-	-	•	lrb	
On-off valves HE	Mini	-	_	-	•	-	-	-	32	

On-off valves HE, D series, polymer Peripherals overview and type code

Peripherals overview 1 **S** 2 5) 2 1222 6 Mounting attachments and accessories

			→ Page/Internet
	1	Padlock	35
		LRVS-D	
ſ	2	Socket head screw with hexagon nut for mounting with subsequent service unit (2 included in scope of delivery)	-
		DIN 912-M4X40-8.8/DIN 934-M4-6AU	
	-	Socket head screw for wall mounting (2 included in scope of delivery)	-
		DIN 84-M4X45-4.8	

Type code

	HE		1/4	-	DB]-[MINI
Basic function							
HE On-off valve		_					
Pneumatic connection							
1/4 Thread G1/4				_			
Series							
DB Series						_	
Size							
MINI							


On-off valves HE, D series, polymer Technical data





Temperature range −5 ... +50 °C

Operating pressure 0 ... 10 bar



• 3/2-way manual shut-off valve

- The switching position is recognisable
- Commercially available padlock can be used for security

FESTO

General technical data					
Size	Mini				
Pneumatic connection 1, 2	G1⁄4				
Design	On-off valve				
Actuation type	Manual				
Type of mounting	Inline installation				
	Via through-holes				
Assembly position	Any				
Air purity class at the output	Compressed air in accordance with ISO 8573-1:2010 [7:4:4]				
	Inert gases				
Valve function	3/2-way valve, bistable				
Actuator lock	Padlock (optional)				
Manual override	None				
Exhaust function	No flow control				
Type of control	Direct				
Sealing principle	Soft				

Flow rate characteristic values	
Pneumatic connection 1, 2	G1/4
Standard nominal flow rate qnN ¹⁾ [l/min]
In main flow direction 1	2,300
In relief direction 2	700
C value [l/s*bar]	
In main flow direction 1	6.3
b value	
In main flow direction 1	0.28

1) Measured at p1 = 6 bar and $\Delta p = 1$ bar.

2018/04 - Subject to change

On-off valves HE, D series, polymer Technical data

Operating and environmental conditions

Size	Mini
Operating pressure [bar]	0 10
Operating medium	Compressed air in accordance with ISO 8573-1:2010 [7:4:4]
	Inert gases
Note on operating/pilot medium	Operation with lubricated medium not possible
Ambient temperature [°C]	-5 +50
Temperature of medium [°C]	-5 +50
Corrosion resistance class CRC ¹⁾	1

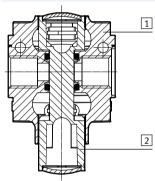
1)

Corrosion resistance class CRC 1 to Festo standard FN 940070 Low corrosion stress. For dry indoor applications or transport and storage protection. Also applies to parts behind covers, in the non-visible interior area, and parts which are covered in the application (e.g. drive trunnions).

Weight [g]	
Size	Mini
On-off valve	66

Materials

Sectional view



Mini			
PA reinforced			
POM			
FPM			
RoHS-compliant			

Dimensions											Download	CAD data	→ www.f	esto.com
Mini														
			E 2								(2) (2) (2) Su of	exagon nut ubsequent ! included elivery) ocket head	screw with for mount service un in scope of screw for included i	ting with it f wall
Туре	B1	B2	B3	B4	B5	D1	D2	D3	H1	H2	L1	L2	L3	L4
HE-1/4-DB	44	34	19	5	7	G1⁄4	M4	M4	41	9	66	42	11	10

Ordering data			
Size	Connection	Part No.	Туре
Mini	G1⁄4	3563687	HE-¼-DB-MINI

On-off/soft-start valves HE/HEE/HEP/HEL, D seriesAccessories

Ordering data – Plug socket MSSD Technical data → Internet: msso							
	Description	Electrical connection	Type of mounting cable connection	Part No.	Туре		
	For HEE	3-pin	Clamping screws	151687	MSSD-EB		
		4-pin	Insulation displacement technology	192745	MSSD-EB-S-M14		

Ordering data – P	Drdering data – Plug socket with cable KMEB Technical data → Internet: k								
	Description	Operating voltage	Electrical	Switching status	Cable length	Part No.	Туре		
		range	connection	display	[m]				
	For HEE	24 V DC 3-pin	3-pin	LED	2.5	151688	KMEB-1-24-2,5-LED		
					5	151689	KMEB-1-24-5-LED		
					10	193457	KMEB-1-24-10-LED		
\diamond		230 V AC	3-pin	-	2.5	151690	KMEB-1-230AC-2,5		
\sim					5	151691	KMEB-1-230AC-5		

Ordering data – II	luminating seal MEB-LD	Te	chnical data 🗲 Internet: meb	
	Description	Operating voltage range	Part No.	Туре
	for plug socket with cable KMEB and plug socket	12 24 V DC	151717	MEB-LD-12-24DC
	MSSD-EB	230 V DC/AC ±10%	151718	MEB-LD-230AC

Ordering data – S	Ordering data – Silencer U					
	Pneumatic connection	Part No.	Туре			
	G ¹ /8	6841	U-1⁄8-B			
	G1/4	6842	U-1⁄4-B			
	G3⁄8	6843	U-3⁄8-B			
	G ¹ /2	6844	U-1/2-B			
	G¾	6845	U-3⁄4-B			
	G1	151990	U-1-B			

Ordering data – Padlock LRVS-D

oracing aata T			
	Weight [g]	Part No.	Туре
	120	193786	LRVS-D

