Accessories for valves and valve terminals VAME, mounting attachments



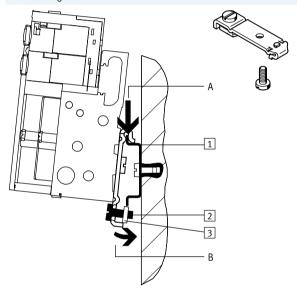
Technical data

Mounting attachments enable valve terminals to be attached to walls and machine parts.



Examples illustrating H-rail mounting

Via mounting rail



The valve terminal is attached to the H-rail (see arrow A) and then swivelled onto the H-rail and secured in place with the clamping component (see arrow B).

- 1 Holes for wall mounting
- 2 Self-tapping M4x10 screw of the H-rail clamping unit
- 3 Clamping component of the H-rail clamping unit

Ordering data						
	Weight [g]	Material	Function	Dimensions [mm]	Part No.	Туре
	35.1	Steel/ polymer	Base for H-rail mounting. Is screwed onto the component and the entire unit can then be placed on an H-rail.	47x12x18.1 (LxWxH)	170169	CP-TS-HS-35
	29.9	Cold rolled steel	Mounting accessories (set) for H-rail mounting. Is screwed onto the component and the entire unit can then be placed on an H-rail. Includes M4x10 screw (combi cross-slot screws).	49.1x13x8.7 (LxWxH) Material thickness:	527392	CPASC-BG-NRH
	8.8	Fine grained cold pressed steel	Mounting bracket for mounting valve terminals on even surfaces. Includes 2 M3x9 screws (2.5 A/F internal hexagon socket).	18 x 15 (LxW) Material thickness:	534416	VMPA-BG-RW
	-	Galvanised steel	Screw available as spare part, to DIN 912.	L: 45; Thread: M3	527643	M3x45

Accessories for valves and valve terminals VAME, mounting attachments




Technical data

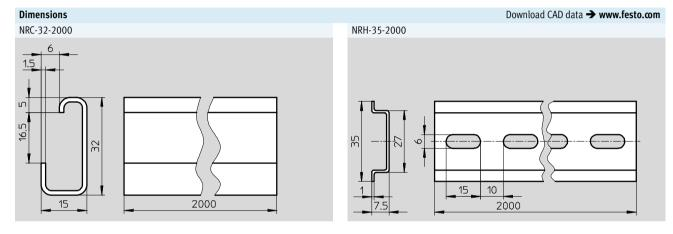
Mounting rail NR

Mounting rails for manifold mounting of components.

- G rail to DIN EN 50035
- H-rail to EN 60715







Ordering data						
	Description	Length	Product weight	Material	Part No.	Туре
		[m]	[g]			
	G-rail to DIN EN 50 035	2	1400	Galvanised steel	6756	NRC-32-2000
Colon	H-rail to EN 60715	2	600	Galvanised steel	35430	NRH-35-2000 ¹⁾

¹⁾ Free of copper, PTFE and silicone