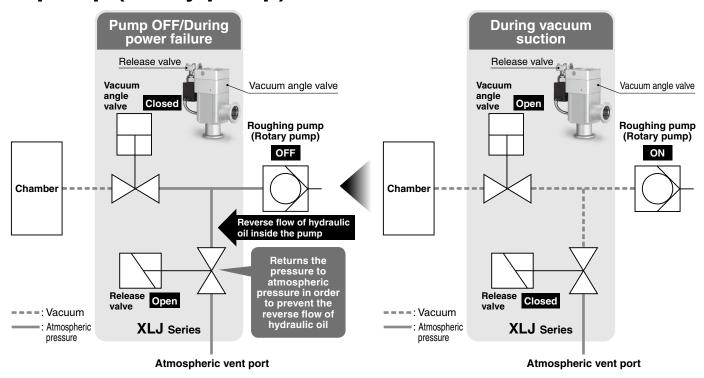

Vacuum Angle Valve with Release Valve


((

■ Prevents the reverse flow of oil through the roughing pump (rotary pump) into the chamber









Release valve

Flange: KF25

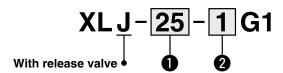




Vacuum Angle Valve with Release Valve XLJ Series

 $C \in$

How to Order



Flange size

	Symbol	Flange type/Size	
	25	KF25	
	40	KF40	

2 Rated voltage

Symbol	Rated voltage	XLJ-25	XLJ-40
1	100 VAC	•	•
2	200 VAC	•	•
3	110 VAC	•	•
4	220 VAC	•	•
5	24 VDC	•	•
6	12 VDC	•	•
7	240 VAC	•	•
J	230 VAC	•	•

Specifications

Model	XLJ-25	XLJ-40	
Valve type	Normally closed/Vacuum pilot		
Shaft seal type	O-ring seal		
Operating pressure range	Atmospheric pressure to 1 x 10 ⁻² Pa		
Fluid	Inert gas		
Piping direction	Fixed		
Internal leakage	1.3 x 10 ⁻⁸ Pa⋅m ³ /s or less*1		
External leakage	1.3 x 10 ⁻⁶ Pa·m ³ /s or less* ¹		
Operating temperature	5 to 40°C		
Conductance	12 L/s*2	45 L/s*2	
Starting voltage	100 VAC, 200 VAC, 110 VAC, 230 VAC, 220 VAC, 240 VAC, 12 VDC, 24 VDC		
Electrical entry	Grommet		
Flange type	KF25	KF40	
Weight	0.95 kg	1.5 kg	
ON operation (Operating simultaneously with pump)	The valve opens after approx. 2 seconds.*3		
OFF operation (Operating simultaneously with pump)	The valve closes instantaneously. The pump side releases the air immediately afterwards.		
Standards	CE marking		

^{*1} The amount of leakage is the value when the ambient temperature is 20°C and the differential pressure is 0.1 MPa. Excludes gas permeation

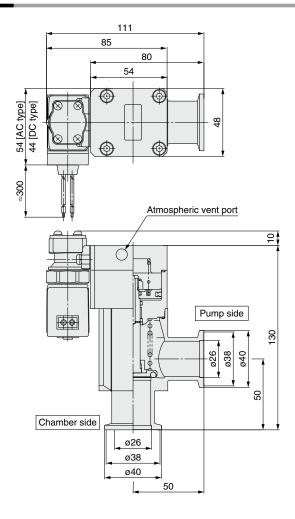


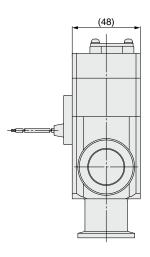
st2 The conductance is the value calculated using an elbow of the same dimensions.

 $[\]ast 3\,$ The value when using a pump that has an exhaust speed of 75 L/min

Dimensions

XLJ-25





XLJ-40

